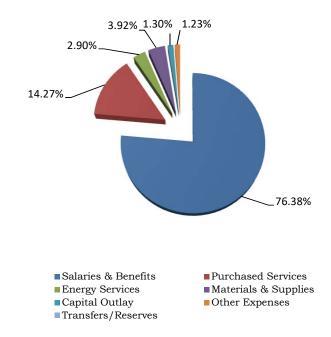


School District of Okaloosa County District Summary Budget General Operating Fund Appropriation Categories by Object Group Fiscal Year 2018-2019

38%
JU /0
27%
90%
92%
30%
23%
00%
00%





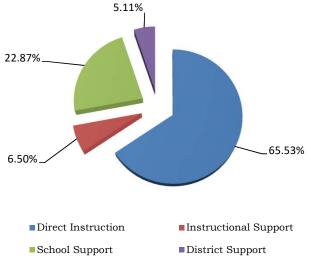
9100 - Community Service

School District of Okaloosa County District Summary Budget General Operating Fund Appropriation Categories by Function Group Fiscal Year 2018-2019

Expenditure Category	Tot	al Appropriations	Percentage
Direct Instruction	\$	184,643,213.77	65.53%
Instructional Support		18,320,219.01	6.50%
School Support		64,432,209.68	22.87%
District Support		14,392,231.42	5.11%
Total Appropriations	\$	281,787,873.88	100.00%
Estimated Ending Fund Balance		33,929,350.48	
Total General Operating Fund	\$	315,717,224.36	
Direct Instruction Includes:	Instruc	tional Support Includes:	
5100 - K-12 Basic Education		Pupil Personnel Services	
5200 - Exceptional Programs	6200 - 1	Instructional Media Serv	ices
5300 - Vocational/Technical Education	6300 - 1	Instructional & Curricul	ım Development
5500 - Pre-Kindergarten	6400 - 1	Instructional Staff Traini	ng
5900 - Adult Education	6500 - 1	Instructional Related Tec	chnology
School Support includes:		Support Includes:	
7300 - School Administration	7100 - 1		
7800 - Pupil Transportation		General Administration	
7900 - Operation of Plant	7400 - 1	Facilities Acquisition/Co	nstruction
8100 - Maintenance of Plant	7500 - I	Fiscal Services	

7700 - Central Services

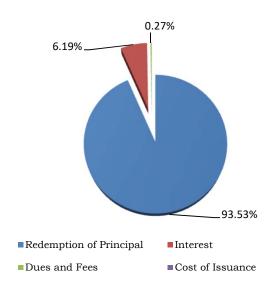
8200 - Administrative Technology Services





School District of Okaloosa County District Summary Budget Debt Service Funds Appropriation Categories Fiscal Year 2018-2019

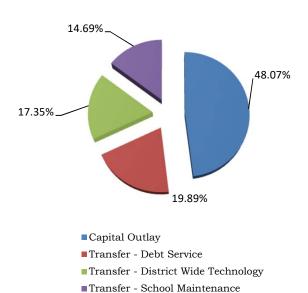
Expenditure Category	Tot	tal Appropriations	Percentage
Redemption of Principal	\$	7,265,000.00	93.53%
Interest		481,072.00	6.19%
Dues and Fees		21,305.00	0.27%
Cost of Issuance		-	0.00%
Total Appropriations	\$	7,767,377.00	100.00%
Estimated Ending Fund Balance		71,299.80	
Total Debt Service Funds	\$	7,838,676.80	





School District of Okaloosa County District Summary Budget Capital Projects Funds Appropriation Categories Fiscal Year 2018-2019

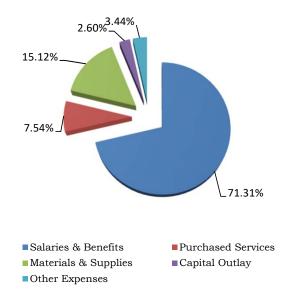
Expenditure Category	Total Appropriations	Percentage
Capital Outlay	\$ 18,014,793.81	48.07%
Transfer - Debt Service	7,453,312.00	19.89%
Transfer - District Wide Technology	6,500,000.00	17.35%
Transfer - School Maintenance	5,505,346.00	14.69%
Total Appropriations	\$ 37,473,451.81	100.00%
Estimated Ending Fund Balance	 709,691.90	
Total Debt Service Funds	\$ 38,183,143.71	
	· · · · · · · · · · · · · · · · · · ·	





School District of Okaloosa County District Summary Budget Other Special Revenue - Federal Appropriation Categories by Object Group Fiscal Year 2018-2019

Expenditure Category	1	Total Appropriations	Percentage
Salaries & Benefits	\$	11,807,588.09	71.31%
Purchased Services		1,247,966.92	7.54%
Materials & Supplies		2,502,827.18	15.12%
Capital Outlay		430,124.64	2.60%
Other Expenses		569,931.62	3.44%
	\$	16,558,438.45	100.00%





School District of Okaloosa County District Summary Budget Other Special Revenue - Federal Appropriation Categories by Function Group Fiscal Year 2018-2019

Expenditure Category	T	otal Appropriations	Percentage
Direct Instruction	\$	11,192,664.67	67.59%
Instructional Support		4,351,651.44	26.28%
School Support		13,696.75	0.08%
District Support		1,000,425.59	6.04%
Total Appropriations	\$	16,558,438.45	100.00%

<u>Direct Instruction Includes:</u>	Instructional Support Includes:
5100 - K-12 Basic Education	6100 - Pupil Personnel Services
5200 - Exceptional Programs	6200 - Instructional Media Services
5300 - Vocational/Technical Education	6300 - Instructional & Curriculum Development
5500 - Pre-Kindergarten	6400 - Instructional Staff Training
5900 - Adult Education	6500 - Instructional Related Technology

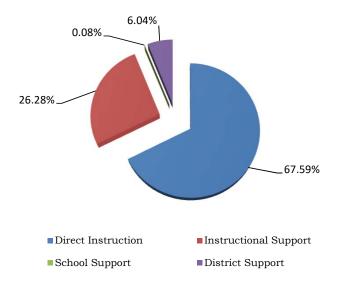
School Support includes:

7800 - Pupil Transportation

District Support Includes:

7200 - General Administration

7700 - Central Services





School District of Okaloosa County District Summary Budget Other Special Revenue - Food Service Fund Appropriations Categories Fiscal Year 2018-2019

Expenditure Category	Total Revenue	Percentage
Salaries & Benefits	\$ 2,750,076.15	23.15%
Purchased Services	6,590,078.63	55.48%
Energy Services	87,430.00	0.74%
Materials & Supplies	1,028,893.67	8.66%
Capital Outlay	1,087,868.93	9.16%
Other Expenses	333,926.72	2.81%
Transfers/Reserves	-	0.00%
Total Appropriations	\$ 11,878,274.10	100.00%
Estimated Ending Fund Balance	4,997,257.99	
Total Debt Service Funds	\$ 16,875,532.09	

